



UP TO 230 BEAUTIFUL HORSES

Mix the timeless aesthetics of the OCTAVIA with sporty styling and you get the OCTAVIA RS. Its impressive look is backed up with a sporty chassis and its functionality is underlined with ingenious exterior elements.



FRONT VIEW

The car can be easily identified by the RS badge on the front grille as well as the ferocious sports expression lent by the full LED headlamps and LED fog lamps in RS design.



LED REAR LIGHTS

The rear lights, with familiar C-shaped illumination, are always equipped with LEDs as well as the lighting of the registration plate.

5TH DOOR SPOILER

The liftback version features a 5th door spoiler, which increases the stability of the vehicle at faster speeds.



WHEELS

The choice of wheels is a question of your individuality. The alloy wheels are available from 17" up to the 19" Xtreme as an attractive option.



The exhaust pipe end pieces in chrome finish further accentuate the sporty look of the car.



DRESS CODE: SPORTY

Exceptional space meets sporty design in the interior, which comes in exclusive black styling. While numerous details make every journey more pleasurable, the original RS logo on the steering wheel, seats and gear stick knob accentuates the thrill-seeking nature of the car.



AMBIENT LIGHTING

The attractive interior of the RS version is even more beautiful when the ambient lighting (with ten appealing colour options) comes on.



SPORTS STEERING WHEEL

The sports multifunctional steering wheel in perforated leather lets you control the radio and phone with digital voice enhancement and alternatively the DSG (Direct Shift Gearbox). It can be also equipped with heating function, controlled via the infotainment system.

SEATS

The sports front seats feature integrated headrests. The original RS logo is embroidered on the backrests. The upholstery in a combination of Alcantara®/leather with grey or red stitching (see photo) is optional. Equally interesting is the combination of fabric/Alcantara®, which comes as standard.





PEDAL COVERS The noble steel foot pedal covers are stylish plus enhance the driver's comfort.



DOOR SILL STRIPS The decorative door sill strips in the front carry an original RS

inscription.

CONNECT WITH SKODA CONNECT

Being online fully and permanently means not only having access to entertainment and information, but also possible assistance while on the move. ŠKODA CONNECT is your gateway to a world of unlimited communication possibilities.



ŠKODA CONNECT

The unique ŠKODA CONNECT interface includes two categories of services. While Infotainment Online delivers navigation and information in real time, Care Connect focuses on help and safety, enabling remote access and control of the vehicle. It also offers an assistance service for any situation that needs it.



PARKING POSITION

Retrieve the pinpoint location of your car in large parking areas from anywhere on your mobile phone, with the address, time and date of parking displayed.



WEATHER

Get the latest weather report for your current location or destination, with detailed forecasts, including precipitation predictions and warnings.



ONLINE TRAFFIC INFORMATION

Always take the best route! Up-to-date information gives you a perfect overview of every trip. It also enables you to react to new developments, such as roadworks, accidents or traffic jams.



EMERGENCY CALL

The ŠKODA CONNECT services include a dedicated SOS line. This emergency system is activated by pushing a red button located on the roof above the front seats. In case of a crash, the emergency call is made automatically.





MY SKODA APP

Meet Paul, the interactive assistant of the MyŠKODA App (for Android or iOS

systems), who can be helpful in various daily situations. You can use him to access information about your car or for a complete description of what controls what, what each indicator lamp means, etc. Paul can also keep an eye on the dates in your planner. Not only will you never forget a meeting, but your assistant will also advise you on how to get there.

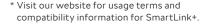


PHONE BOX

This practical phone compartment, located in front of the gear stick, creates an amplified signal for your mobile device. At the same time, it wirelessly charges your phone while driving.

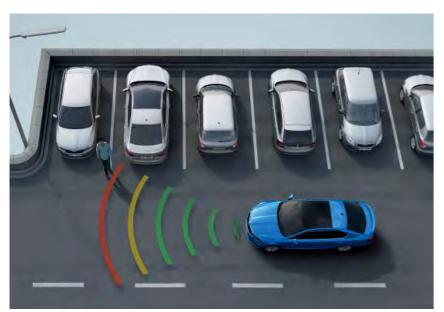
SMARTLINK+

With the SmartLink+ (ŠKODA Connectivity bundle supporting MirrorLink®, Apple CarPlay and Android Auto), the car's infotainment system enables the driver to safely use the phone while driving. The SmartLink+ system also includes the SmartGate function. It enables you to connect your smartphone to the car via WiFi to access interesting data about your drive, like driving economy, driving dynamics or service information.*



YOU'LL NEVER DRIVE ALONE

Various active and passive assistant systems ensure that every drive in the OCTAVIA RS is safe and totally hassle-free. These assistants allow you to respond promptly to whatever the road throws at you.



FRONT ASSIST WITH PREDICTIVE PEDESTRIAN PROTECTION

The Front Assist system, using a radar device in the front grille, is designed to monitor the distance from the vehicle ahead, including automatic slowing down and braking. The new OCTAVIA RS comes with Front Assist expanded with predictive pedestrian protection, which warns the driver via an audio/visual signal as well as a gentle jolt of the brakes.




ADAPTIVE CRUISE CONTROL

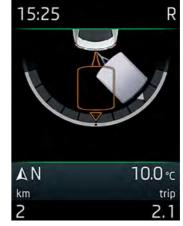
Besides the basic cruise control function, the ACC maintains a safe distance from vehicles in front of you. It uses a radar device in the front grille.



BLIND SPOT DETECT

Using radar sensors in the rear bumper, Blind Spot Detect monitors the blind areas behind and beside the car. Based on the distance and speed of the surrounding vehicles, it decides whether or not it should warn the driver.





TRAILER ASSIST

Do you need to park your car with a trailer? Trailer Assist makes your parking manoeuvres easier and safer. This system takes control of the car when reversing slowly.

EXHILARATION ON THE ROAD

The OCTAVIA RS uniquely combines a dynamic driving experience with a comfortable family vehicle. And thanks to the excellent driving characteristics of the car, you can fully, yet safely, use the whole potential of the engine.





PERFORMANCE MODE SELECT

The car features Performance Mode Select, which includes the Performance Sound Generator function allowing the sound of the engine in the cabin to be set to the normal, eco or sport mode.



PERSONALISATION OPTIONS

The infotainment system allows different drivers to create their own individual preferences. These include, for example, setting the driving mode, the electrically-adjustable driver seat, air conditioning, radio and navigation system. A personalised car is provided with three keys. When the key is used to unlock the car, the functions are automatically adjusted to the driver's saved settings.



The intelligent 4x4 drive represents a very interesting alternative. Under normal conditions the car can utilise the advantages of front-wheel drive, and under extreme conditions, the excellent traction of the 4x4 drive.





INSTRUMENT PANEL

The attractive Maxi DOT colour display offers a LapTimer function, which further adds to the feel of a sports drive experience. The driver will also appreciate the clearly legible white interface.

ENGINES

Each OCTAVIA RS has a sporty heart, no matter which engine you choose. Our offer for the basic RS level includes 2.0 TSI/169 kW (petrol) and 2.0 TDI/135 kW (diesel), which is also available with 4x4 drive.



EMPEROR AMONG KINGS

The OCTAVIA RS 245 represents the most powerful level of achievement. Its sporty design is accompanied with extraordinary comfort. However, what makes the vehicle absolutely exceptional is what lies under the bonnet: a 245hp petrol engine. In addition, the car is equipped with the active Electronic Differential Lock of the front axle. It maximises traction, reduces understeering and adds agility.





BLACK COVERS The black external side-view mirror covers are another characteristic detail of the RS 245 version.


FRONT VIEW

The dynamic front features a front grille frame in glossy black colour as well as the specific RS badge.



SEATS

The comfortable upholstery in a combination of Alcantara®/leather is adorned with red or grey stitching. And, naturally, the backrests are decorated with the RS logo.



The exclusive 19"

Xtreme alloy wheels

enhance the strong

impression

in black colour further



The exhaust pipe end pieces in glossy black finish have been specially tuned to produce the engine's characteristic sporty sound.

COLOURS

WHEELS

17" DORADO alloy wheels















18" GEMINI black alloy wheels











19" XTREME silver alloy wheels



19" XTREME anthracite alloy wheels



19" XTREME black alloy wheels*

18" GEMINI anthracite alloy wheels







* Not available for the RS 245 version.

* Available exclusively for the RS 245 version.

TECHNICAL SPECIFICATIONS OCTAVIA RS	2.0 TSI/169 kW	2.0 TSI/180 kW*	2.0 TDI/135 kW	2.0 TDI/135 kW 4x4
	Turbocharged petrol engine, direct injection system	Turbocharged petrol engine, direct injection system	Turbocharged diesel engine with common rail system	Turbocharged diesel engine with common rail system
ENGINE				
Cylinders/Cubic capacity (cc)	4/1,984	4/1,984	4/1,968	4/1,968
Max. performance/Revs (kW/min ⁻¹)	169/4,700-6,200	180/5,000-6,700	135/3,500-4,000	135/3,500-4,000
Max. torque/Revs (Nm/min ⁻¹)	350/1,500-4,600	370/1,600-4,300	380/1,750-3,250	380/1,750-3,250
Air pollution regulation/Fuel	EU6/Unleaded petrol, min. RON 95	EU6/Unleaded petrol, min. RON 95	EU6/Diesel	EU6/Diesel
PERFORMANCE				
Maximum speed (km/h)	250 (249)	250	232 (230)	228
Acceleration 0-100 km/h (s)	6.7 (6.8)	6.6	7.9	7.6
Fuel consumption 99/100 (I/100 km)				
– urban	7.9 (8.5)	8.7 (8.3)	5.3 (5.8)	5.9
– extra-urban	5.5 (5.5)	5.4 (5.3)	4.1 (4.4)	4.7
- combined	6.5 (6.6)	6.6 (6.4)	4.5 (4.9)	5.1
CO ₂ emissions (g/km)	149	150 (146)	119 (129)	134
Turning circle diameter (m)	10.6	10.6	10.6	10.6
POWER TRANSMISSION				
Туре	Front-wheel drive	Front-wheel drive	Front-wheel drive	4x4
Clutch	Hydraulic single dry clutch disc (Twin coaxial wet multiple-disc clutch, electro-hydraulically operated)	Hydraulic single dry clutch disc (Twin coaxial wet multiple-disc clutch, electro-hydraulically operated)	Hydraulic single dry clutch disc (Twin coaxial wet multiple-disc clutch, electro-hydraulically operated)	Twin coaxial wet multiple-disc clutch, electro-hydraulically operated
Transmission	Manual 6-speed (Automatic 6-speed DSG)	Manual 6-speed (Automatic 7-speed DSG)	Manual 6-speed (Automatic 6-speed DSG)	Automatic 6-speed DSG
WEIGHT				
Kerb weight - in standard version with a 75kg driver (kg)	1,420 (1,440)	1,445 (1,465)	1,445 (1,465)	1,550
Payload – incl. a driver and extra equipment (kg)	542	542	542	542
Total weight (kg)	1,887 (1,907)	1,912 (1,932)	1,912 (1,932)	2,017
Trailer load without brakes (max. kg)	710 (720)	720 (730)	720 (730)	750
Trailer load with brakes – 12% (max. kg)	1,600	1,600	1,600	1,800
Tank capacity (I)	50	50	50	55

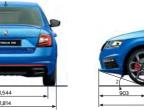
FURTHER SPECIFICATIONS

Body		Exterior dimensions	
Туре	5-seater, 5-door, 2-compartment	Length/Width/Height (mm)	4,689/1,814/1,448
Drag coefficient C _w	0.291–0.303 according to engine version	Wheel base (mm)	2,680
Chassis	Sports design	Track front/rear (mm) – according to engine version	1,535/1,544
Front axle	McPherson suspension with lower triangular links and torsion stabiliser	Clearance (mm)	127
Rear axle	Multi-element axle, with longitudinal and transverse links, with torsion stabiliser	Interior dimensions	
Braking system	Hydraulic dual-diagonal circuit braking system electro-hydraulic brake assisted	Lateral room front/rear (mm)	1,454/1,449
- front brakes/rear brakes	Disc brakes with inner cooling and with single-piston floating calliper/disc brakes	Effective head room front/rear (mm)	983/980
Steering	Direct rack-and-pinion steering with electro-mechanical power steering	Luggage storage space (max. I)	
Wheels/Tyres	7.5J x 17"; 7.5J x 19" / 225/45 R17; 225/35 R19 according to engine version	Without spare tyre, with rear seat backrests – upright/down	590/1,580

* Available exclusively for the RS 245 version.

() Applies to versions with automatic transmission.









All engines feature the Start-Stop system and energy recovery functionality.

TECHNICAL SPECIFICATIONS OCTAVIA COMBI RS	2.0 TSI/169 kW	2.0 TSI/180 kW*	2.0 TDI/135 kW	2.0 TDI/135 kW 4x4
	Turbocharged petrol engine, direct injection system	Turbocharged petrol engine, direct injection system	Turbocharged diesel engine with common rail system	Turbocharged diesel engine with common rail system
ENGINE				
Cylinders/Cubic capacity (cc)	4/1,984	4/1,984	4/1,968	4/1,968
Max. performance/Revs (kW/min ⁻¹)	169/4,700-6,200	180/5,000-6,700	135/3,500-4,000	135/3,500-4,000
Max. torque/Revs (Nm/min ⁻¹)	350/1,500-4,600	370/1,600-4,300	380/1,750-3,250	380/1,750-3,250
ir pollution regulation/Fuel	EU6/Unleaded petrol, min. RON 95	EU6/Unleaded petrol, min. RON 95	EU6/Diesel	EU6/Diesel
PERFORMANCE				
Maximum speed (km/h)	247 (245)	250	230 (228)	224
Acceleration 0–100 km/h (s)	6.8 (7.0)	6.7	8.0	7.7
uel consumption 99/100 (I/100 km)				
urban	7.9 (8.5)	8.7 (8.3)	5.3 (5.8)	5.9
extra-urban	5.5 (5.5)	5.4 (5.3)	4.1 (4.4)	4.7
combined	6.5 (6.6)	6.6 (6.4)	4.5 (4.9)	5.1
CO ₂ emissions (g/km)	149	150 (146)	119 (129)	134
urning circle diameter (m)	10.6	10.6	10.6	10.6
POWER TRANSMISSION				
уре	Front-wheel drive	Front-wheel drive	Front-wheel drive	4x4
Clutch	Hydraulic single dry clutch disc (Twin coaxial wet multiple-disc clutch, electro-hydraulically operated)	Hydraulic single dry clutch disc (Twin coaxial wet multiple-disc clutch, electro-hydraulically operated)	Hydraulic single dry clutch disc (Twin coaxial wet multiple-disc clutch, electro-hydraulically operated)	Twin coaxial wet multiple-disc clutch, electro-hydraulically operated
ransmission	Manual 6-speed (Automatic 6-speed DSG)	Manual 6-speed (Automatic 7-speed DSG)	Manual 6-speed (Automatic 6-speed DSG)	Automatic 6-speed DSG
WEIGHT				
erb weight – in standard version with a 75kg driver (kg)	1,442 (1,462)	1,467 (1,487)	1,467 (1,487)	1,572
ayload – incl. a driver and extra equipment (kg)	566	566	566	566
otal weight (kg)	1,933 (1,953)	1,958 (1,978)	1,958 (1,978)	2,063
railer load without brakes (max. kg)	720 (730)	730 (740)	730 (740)	750
railer load with brakes – 12% (max. kg)	1,600	1,600	1,600	1,800
ank capacity (I)	50	50	50	55

FURTHER SPECIFICATIONS

Body		Exterior dimensions	
Туре	5-seater, 5-door, 2-compartment	Length/Width/Height (mm)	4,689/1,814/1,452
Drag coefficient C _w	0.307-0.319 according to engine version	Wheel base (mm)	2,680
Chassis	Sports design	Track front/rear (mm) – according to engine version	1,535/1,544
Front axle	McPherson suspension with lower triangular links and torsion stabiliser	Clearance (mm)	127
Rear axle	Multi-element axle, with longitudinal and transverse links, with torsion stabiliser	Interior dimensions	
Braking system	Hydraulic dual-diagonal circuit braking system electro-hydraulic brake assisted	Lateral room front/rear (mm)	1,454/1,449
- front brakes/rear brakes	Disc brakes with inner cooling and with single-piston floating calliper/disc brakes	Effective head room front/rear (mm)	983/995
Steering	Direct rack-and-pinion steering with electro-mechanical power steering	Luggage storage space (max. I)	
Wheels/Tyres	7.5J x 17"; 7.5J x 19" / 225/45 R17; 225/35 R19 according to engine version	Without spare tyre, with rear seat backrests – upright/down	610/1,740

* Available exclusively for the RS 245 version.

() Applies to versions with automatic transmission.



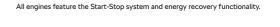








IMAGE DISCLAIMER:

The images presented in this catalogue (brochure) are used for illustrative purposes only and are not intended to form part of any contract or warranty. They display pre-series cars and certain illustrations, features, parts and equipment may differ from the actual production cars and from country to country. To get the exact confirmation of features, parts and equipment, please get in touch with your nearest local ŠKODA dealer.

IF YOU'VE ENJOYED READING ABOUT IT — IMAGINE DRIVING IT

CALL US TO ARRANGE A TEST DRIVE

Your ŠKODA partner:

OC51220 03/17

